## Proposed Zoom meeting for all English speaking AA meetings (Geneva)

https://uso4web.zoom.us/j/47065385871

Meeting ID: 470 653 8587

Passcode for participant: 198702

All English speaking AA meetings can use the same link/same ID to access the virtual meeting room at your group's usual meeting time. For example, Monday 7pm meditation meeting will start at 7pm, and Monday Big Book study meeting will start at 8300pm (same logic for other groups).

For the host, you will need to log in the Zoom master account:

Please contact Ethan for the log in detail, meanwhile Ethan will host the meeting until host person is identified for each group for security purpose.

Participants can join the meeting before host arrives.

Please see step by step guide on how to register for a Zoom account and join the meeting.

Step 1: Type in "http://www.zoom.us/" to reach landing page and enter your email to sign up.

REQUESTADEMO 1888797-9660 RESCUI

ZOOM SOLUTIONS → PLANS & PRICING CONTACT SALES


JOINAMEETING HOST AMEETING → SIGN IN SIGN

Conference rooms

& phone.

<sup>&</sup>lt;sup>1</sup> This is a basic link. In order to host 1 hour meeting with no restriction on number of participants, an upgrade is needed at the cost of \$14.99 per month (<u>suggestion</u>: cost should be covered at the intergroup level)

## Step 2: Verify your email address page.

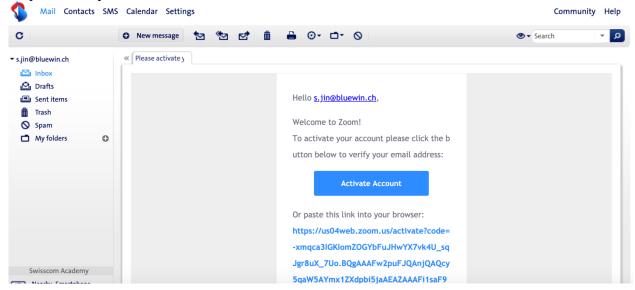




We've sent an email to s.jin@bluewin.ch.
Click the confirmation link in that email to begin using Zoom.

if you did not receive the email, Resend another email

Step 3: Go to your email inbox and click "Active Account"

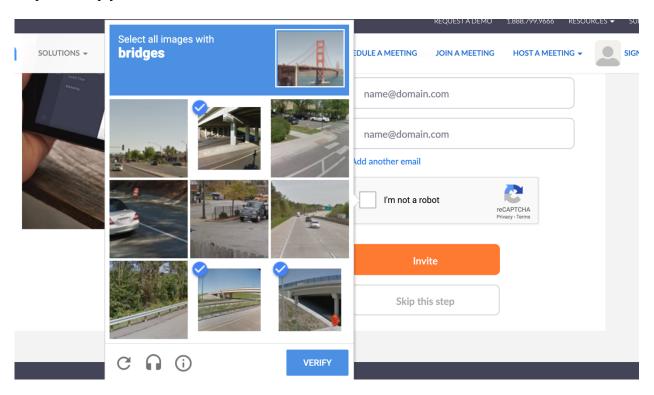


Step 4: Continue to complete your registration:

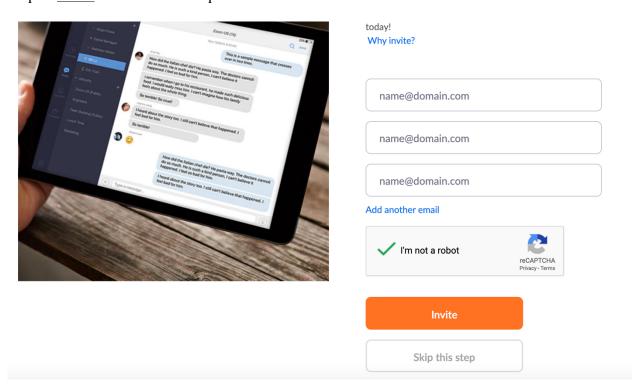


	Ethan
	J
	•••••
1	ssword must:
	Have at least 8 characters
	Have at least 1 letter (a, b, c)
	Have at least 1 number (1, 2, 3)

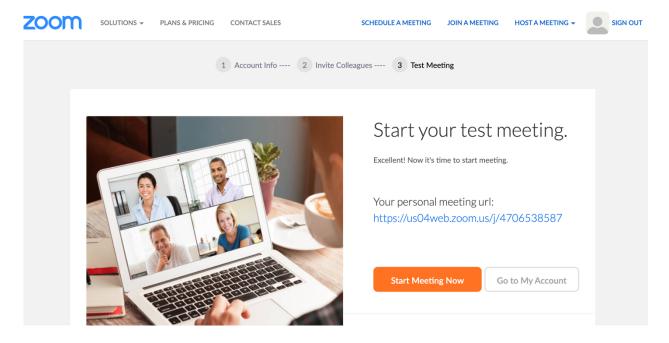
Step 5: Verify you are NOT a robot



Step 6: **SKIP** this invitation step.



Step 7: Once you complete the registration, click join a meeting / (if you are the host, then click host a meeting)



Step 8: Participant: Enter your meeting ID (for host, no need to enter meeting ID, once you click host a meeting, then you are in the virtual room), or click the meeting link (2<sup>nd</sup> way to join the meeting)

